

The DSI Smoke and Fire Curtain Model DSI-C1HRSS single barrel configuration for widths under 16 feet and Model DSI-C1HRSM multi barrel configurations for widths over 16 feet create a one hour opening protective smoke and fire barrier.

The assembly comprises a fire-rated fiberglass fabric wrapped around a roller which encases a compact head box that is typically installed above the ceiling with side guides that are buried in the wall. This makes the system virtually invisible until activated.

The DSI-C1HR Smoke and Fire Curtain is totally Gravity Fail Safe, resets automatically, and incorporates the latest in electronic technology. As a result, DSI-C1HR Curtain is one of the most advanced, yet cost effective systems on the market.

Compliant with	
Code	Description
UL 10 D	C1HR: Fire protective Smoke Curtains – 60 minutes
UL 1784	Air leakage test of door assemblies
UL 10 C	Without Hose Stream Test – 20 minutes
UL 10 B	Without Hose Stream – 20 minutes
UL 864	Control Units for Fire Protective Signaling Systems
	California State Fire Marshall Listed
	OSHPD Approved
	LAFD Approval for High Rise Applications

ADVANTAGES:

- Cost-effective
- · Creates open space for your building design
- · Compact design , low headroom requirements
- · Virtually invisible design
- Lightweight, requires little to no structural support
- Unlimited width, custom sizes
- Code compliant
- Multiple egress options
- · Battery backup system standard
- Fail safe system with automatic reset





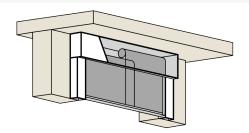
MODEL DSI-C1HR

Smoke and Fire Curtain

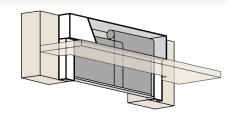
HEADBOX FINISHING OPTIONS



Flush to Ceiling (OPTION#1)

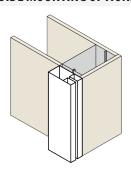


Exposed Mount (OPTION#2)

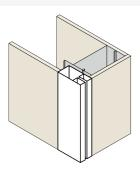


Shadow Gap (OPTION#3)

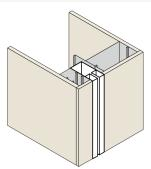
SIDE GUIDE MOUNTING OPTIONS



Exposed Flush (SGMEF)

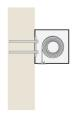


Butt to Wall Flush (SGMBWF)



Inset in Wall Flush (SGMIWF)

SINGLE ROLLER MOUNTING OPTIONS




Fixed Mount (SRMFM) Fixed directly to the lintel above an opening.



Soffit Fixed Mount (SRMSFM)


Fixed directly to the underside of the soffit slab.



Suspended Soffit Mount (SRMSSM)

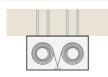
Suspend from soffit via unistruts and all thread.

MULTIPLE ROLLER MOUNTING OPTIONS



Over/Under Arrangement (MRMOU)

Fixed directly to the lintel above an opening.



Side by Side Arrangement (MRMSS)

Fixed directly to the underside of the soffit slab.



Suspended Over/Under Arrangement (MRMSOU)

Suspend from soffit via unistruts and all thread.

